
Commercial Floor Boxes

Access Boxes | 1101 Rectangular Boxes | 32 Round Boxes | **Poke Through/In-Slab** | Nozzles


{{{{{{}}}}}{{{}}{{{}}{{{}}}{{{}}}{{{}}}{{{}}}{{{}}}{{{}}}{{{}}{{}}{{{}}}{{{}}}{{{}}}{{{}}{{}}}{{{}}}{{{}}}{{{}}}{{{}}}{{{}}}{{{}}}{{{}}}{{{}}}{{{}}}{{{}}}{{{}}}{{{}}}{{{}}}{{{}}}{{{}}}{{{}}}{{{}}}{{{}}}{{{}}{{{}}}{{{}}}{{{}}{{}}{{}}{{}}{{{}}}{{{}}}{{{}}{{}}{{}}{{{}}}{{{}}}{{{}}{{{}}}{{{}}}{{{}}}{{{}}}{{{}}}{{{}}}{{{}}}{{{}}}{{{}}}{{{}}}{{{

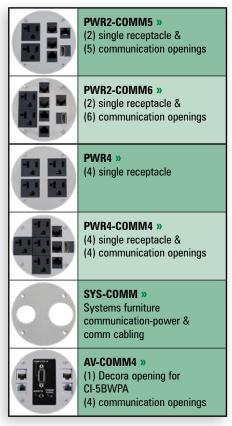
STEP 0 » Choose Poke Through (MOI) or In Slab (MOI-SLB)



STEP @ » Choose Configuration *

*Configuration does not include communication components





For In Slab >> MOI-SLB-COMM10 **EXAMPLE:** For **Poke Through >> MOI**-COMM10;

STEP 3 » Choose Cover Finish



Stainless Steel

Add: -SS

Cover Types: Drop Cover Threaded Coin Threaded Security Articulated Hinged Cover Articulated Hinged Cover 1/4 Turn



Brass Add: -BR

Cover Types: Drop Cover Threaded Coin Threaded Security Articulated Hinged Cover

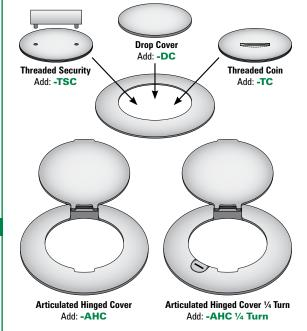
Articulated Hinged Cover 1/4 Turn



Black* Add: -BK

Cover Types: Drop Cover only

STEP 4 » Choose Cover Type



STEP 5 » Specify Slab Thickness

>> Must specify when ordering to achieve proper collar size of threaded pipe

EXAMPLE

